PPPL-

PPPL-





Prepared for the U.S. Department of Energy under Contract DE-AC02-09CH11466.

# Full Legal Disclaimer

This report was prepared as an account of work sponsored by an agency of the United States Government. Neither the United States Government nor any agency thereof, nor any of their employees, nor any of their contractors, subcontractors or their employees, makes any warranty, express or implied, or assumes any legal liability or responsibility for the accuracy, completeness, or any third party's use or the results of such use of any information, apparatus, product, or process disclosed, or represents that its use would not infringe privately owned rights. Reference herein to any specific commercial product, process, or service by trade name, trademark, manufacturer, or otherwise, does not necessarily constitute or imply its endorsement, recommendation, or favoring by the United States Government or any agency thereof or its contractors or subcontractors. The views and opinions of authors expressed herein do not necessarily state or reflect those of the United States Government or any agency thereof.

#### Trademark Disclaimer

Reference herein to any specific commercial product, process, or service by trade name, trademark, manufacturer, or otherwise, does not necessarily constitute or imply its endorsement, recommendation, or favoring by the United States Government or any agency thereof or its contractors or subcontractors.

# **PPPL Report Availability**

## **Princeton Plasma Physics Laboratory:**

http://www.pppl.gov/techreports.cfm

## **Office of Scientific and Technical Information (OSTI):**

http://www.osti.gov/bridge

#### **Related Links:**

**U.S. Department of Energy** 

**Office of Scientific and Technical Information** 

**Fusion Links** 

#### Quantitative Study of Guide Field Effects on Hall Reconnection in a Laboratory Plasma

T. D. Tharp, M. Yamada, H. Ji, E. Lawrence, S. Dorfman, C. Myers, and J. Yoo

Center for Magnetic Self-Organization and Princeton Plasma Physics Laboratory

Princeton University, Princeton, NJ 08540

The effect of guide field on magnetic reconnection is quantitatively studied by systematically varying an applied guide field in the Magnetic Reconnection Experiment (MRX). The quadrupole field, a signature of two-fluid reconnection at zero guide field, is significantly altered by a finite guide field. It is shown that the reconnection rate is significantly reduced with increasing guide field, and this dependence is explained by a combination of local and global physics: locally, the in-plane Hall currents are reduced, while globally guide field compression produces an increased pressure both within and downstream of the reconnection region.

Magnetic reconnection [1, 2] is a fundamental plasma physics process in which magnetic field lines of opposite direction merge, changing the magnetic topology of the plasma. Guide field, the component of magnetic field which is perpendicular to the reconnection plane (see Figure 1), plays an important role in the dynamics of reconnection. Most instances of reconnection in nature [3–5] and the laboratory [6-10] contain a significant guide field  $(B_a)$  in comparison with the reconnecting field strength  $(B_{rec})$ , prompting the study of this type of reconnection both theoretically and numerically [11–18]. In magnetosphere reconnection [3, 4], for example, guide fields often reach the level of the reconnecting field  $(B_q \sim B_{rec})$ , while reconnection in fusion experiments (such as during tokamak [19] or reversed-field pinch [20] sawteeth) can have guide fields exceeding  $20B_{rec}$ .

In two-fluid reconnection, Hall effects allow the plasma to achieve fast reconnection and typically produce a characteristic quadrupole field [21], illustrated (without a guide field) in Figure 1. To date there is no consensus model able to analytically quantify the reconnection rate for a two-fluid plasma, or the dependence of this rate on guide field strength. However, simulations (e.g. [15–18]) routinely show that the two-fluid reconnection rate is reduced by the presence of guide field. This reduction is physically attributed to a nonlinear interaction between the in-plane Hall currents (which produce the quadrupole field) and the applied guide field [12, 18]. The electron flow is deflected, and the modified current patterns result in an additional  $J \times B$  force which opposes the reconnection flow. In addition to reducing the reconnection rate, this interaction can produce a tilted current sheet [22, 23], and reduce or destroy the quadrupole field [17].

In this Letter, we report on a systematic investigation into guide field effects on collisionless reconnection in a laboratory plasma. A toroidal guide field has been applied to reconnection plasmas in the Magnetic Reconnection Experiment (MRX) using a steady-state external toroidal field coil. We confirm that the application of guide field reduces the reconnection rate, and we attribute this change to two physical effects: locally, we ob-

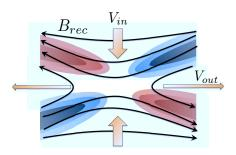


FIG. 1: A typical reconnection geometry illustrating the reconnecting magnetic field  $(B_{rec})$ , the flow pattern  $(V_{in}$  and  $V_{out})$ , and the out-of-plane quadrupole field (shaded region). The coloring indicates that for zero guide field plasmas, the quadrupole field is directed into (blue) or out-of (red) the reconnection plane. The guide field and reconnection electric field are also directed perpendicular to the plane. [2, 25, 26]

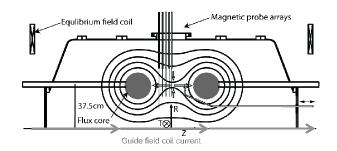


FIG. 2: A schematic of MRX. The picture shown is a crosssection of the cylindrically symmetric vacuum vessel with magnetic field lines drawn. The guide field (toroidal) direction is out of the plane.

serve evidence of the expected interaction between Hall currents and guide field; and globally, compression of the guide field produces a significant magnetic pressure inhibiting the reconnection flow.

In MRX, plasmas are formed by a combination of

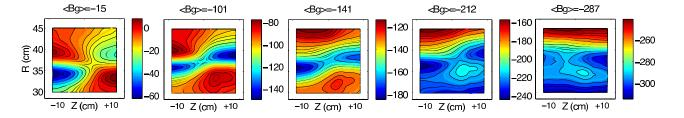


FIG. 3: Contours of the toroidal field for guide fields spanning  $B_g = 0$  (left) to  $\sim B_{rec}$  (right).

poloidal field (PF) coils and toroidal field (TF) coils embedded within two toroidally symmetric flux cores [7]. The PF coils are toroidally wound wires and produce the in-plane reconnecting field, as illustrated in Figure 2, and by quickly reducing the PF coil current, reconnection is driven with radial inflow and axial outflow.

The TF coil is helically wound within each flux core and produces a time-varying toroidal field inside the flux core; this, in turn, produces a poloidal electric field outside the flux core which is used to break down the plasma. As a result of the MRX plasma formation process, there is always some residual toroidal magnetic field near the flux cores. We make use of a mode of operation known as "counterhelicity pull reconnection," in which the residual toroidal field components are oppositely directed, resulting in nearly anti-parallel reconnection. Guide field is independently applied to the plasma by a coil wrapped through the center column of MRX.

The magnetic field is measured using more than 300 magnetic pickup coils inserted into the plasma. By measuring magnetic field globally, we directly measure the reconnection rate as  $E_{\phi} = -\frac{1}{2\pi r} \frac{\partial \psi}{\partial t}$ , where  $\psi(r) = 2\pi \int_0^r B_z r' dr'$  is the poloidal flux. This measurement is based on an assumption of toroidal symmetry; although MRX plasmas are not perfectly symmetric, the plasma asymmetry does not result in a substantial error in our measurement. We use a Harris sheet fit [24] to identify the magnitude of the reconnecting field,  $B_z \sim B_{rec} \tanh(r/\delta)$ . Electron density and temperature are measured at the center of the reconnection layer using a Langmuir probe.

Measurements indicate that the plasmas under consideration are in a two-fluid regime [1, 2, 25], with the current sheet half width ( $\delta \sim 2$ cm) smaller than the ion skin depth ( $c/\omega_{pi} \sim 5$ cm) and of comparable scale to the ion sound gyroradius ( $\rho_s \sim 2.5$ cm) [13]. A strong signature of two-fluid physics is the out-of-plane quadrupole field [26], which is readily identifiable in zero guide field plasmas. As guide field is increased, the quadrupole field is modified, but still present even for  $B_g \sim B_{rec}$ . Figure 3 shows contours of the measured out-of-plane field,  $B_g$ , for five MRX discharges with different values of applied guide field. In this regime, the ion flow is small ( $V_i << V_e$ ), so the contours of toroidal field in Figure 3 are a good approximation to streamlines of the in-plane current, and equivalently the electron flow. It is clear from these patterns that guide field is capable of strongly changing the electron flow dynamics, a result which has been previously studied by simulations [27, 28]. The resulting patterns are similar to those of two-fluid simulations [29], and we interpret this qualitative similarity as physical evidence supporting the conclusion that nonlinear interactions between the Hall currents and an applied guide field result in a modified quadrupole field structure. Simulations have shown [16–18] that this nonlinear interaction is consistent with a modestly reduced reconnection rate. The common physical interpretation of the reconnection rate reduction is that a force is produced by  $J_p \times B_q$ , where  $J_p$  is the modified in-plane Hall current and  $B_q$  is the applied guide field, and that this force is partially directed against the reconnection flow and hence reduces the reconnection rate.

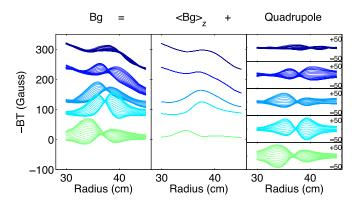


FIG. 4: Measurements of the Hall field during counterhelicity discharges with five different guide field settings. (These are the same discharges shown in Figure 3.) In the first panel, each line represents the radial profile of  $B_g$  at one z-position. The second panel shows the z-averaged guide field. The third panel shows the quadrupole "component" which is an antisymmetric structure superimposed on the z-averaged guide field; more specifically, the third panel shows  $B_g - \langle B_g \rangle_z$  where  $\langle \rangle_z$  represents an average over all z-positions.

A further consequence of this nonlinear interaction is that the amplitude of the out-of-plane (modified) quadrupole field is reduced for stronger guide fields [16– 18]. In Figure 4, the measured toroidal field structure is decomposed into a radially varying, z-averaged guide field and a remaining quadrupole field component. As the guide field is increased, it is clear that the quadrupole component of the field is reduced in amplitude. This reduction is physically associated with a reduction in the reconnection rate: with a lower reconnection rate, the electron flow is reduced, which is equivalent to a reduction in the Hall current and the associated quadrupole field.

This physical relationship can be expressed quantitatively in terms of the out-of-plane Ohm's law for steadystate two-fluid reconnection [25]. Slightly upstream or downstream of the x-point, the Hall term dominates Ohm's law, such that

$$E_{rec} \approx \left(\frac{J_r \times B_z}{ne}\right)_{\text{inflow}} \approx \left(\frac{J_z \times B_r}{ne}\right)_{\text{outflow}}$$
(1)

where  $J_r$  and  $B_z$  are measured 3cm upstream of the xpoint (in the inflow region), while  $J_z$  and  $B_r$  are measured 5cm downstream of the x-point (in the outflow region). In Figure 5, we confirm experimentally that the presence of guide field substantially reduces the reconnection rate, and that the the relationship of Equation 1 holds for a range of applied guide field strengths. We normalize the reconnection electric field to  $B_{rec}V_A$ , where  $B_{rec}$  is the magnitude of the reconnecting field (z-component), and  $V_A = B_{rec}/\sqrt{\mu_0 m_i n_i}$  is the Alfvén speed calculated using  $B_{rec}$ . (This is a typical normalization because the Sweet-Parker reconnection rate [30, 31] is given by  $\frac{V_{in}}{V_A} = \frac{E_{rec}}{B_{rec}V_A}$ .)

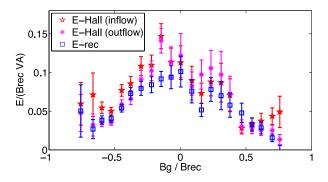


FIG. 5: Reconnection electric field  $(E_{rec})$  and the "Hall Electric Field"  $(\frac{J \times B}{ne})$  versus normalized guide field,  $B_g/B_{rec}$ . We plot separately measurements of  $J_r \times B_z/ne$  measured 3cm upstream of the x-point (labeled "inflow") and  $J_z \times B_r/ne$  measured 5cm downstream of the x-point (labeled "outflow"). Error bars denote the statistical variance over multiple shots. The density is measured in a single location at the center of the reconnection layer.

The relationship between Hall currents and reconnection rate confirms that locally, two-fluid physics is critically important to this reconnection, but this does not fully explain the observed reconnection rate reduction the measured reduction is significantly stronger than that typically seen by simulations [16–18]. Next, we show that the reconnection rate in these MRX plasmas is also strongly impacted by global effects associated with the dynamics of a compressible guide field.

Though we acknowledge that these plasmas are outside the resisitive-MHD regime, the well-known process of Sweet-Parker magnetic reconnection [30–33] can help to contextualize our discussion. In this model, the reconnection rate is determined in two parts:

$$\frac{V_{in}}{V_A} = \frac{V_{in}}{V_{out}} \frac{V_{out}}{V_A}.$$
(2)

The geometry of the layer, which controls  $\frac{V_{in}}{V_{out}}$ , is determined by the local physics of mass conservation and the out-of-plane Ohm's law, while the outflow speed,  $\frac{V_{out}}{V_A}$ , is determined by the global physics of upstream versus downstream pressure balance. If magnetic tension terms are small [32, 33], this condition is

$$\nabla\left(\frac{\rho V^2}{2} + \frac{B^2}{2\mu_0} + p\right) = 0,$$
 (3)

where V is the ion flow speed, B is the total magnetic field, and p is the thermal pressure of the plasma. In two-fluid reconnection with MRX plasma parameters, we expect that the plasma obeys resistive MHD far from the reconnection layer, and Hall physics nearby. Therefore, it is reasonable to expect that the outflow speed is still controlled by global pressure balance, while two-fluid physics controls the reconnection locally.

We observe in MRX that guide field dynamics strongly contributes to the reconnection pressure balance. The application of a toroidal guide field to MRX plasmas results in a notable enhancement of the applied field at the reconnection layer. A typical full-scale radial profile is illustrated in Figure 6. At z = 0, the guide field is peaked at the radial location of the current sheet, and has a spatial structure with a characteristic scale that is large compared to the reconnection current sheet width and the quadrupole field. This enhancement can be understood as a large-scale advection and compression of the toroidal field by the reconnection flow. Because the MRX flux cores impede the reconnection outflow, the advected guide field is not ejected from the system and a pileup of toroidal field occurs. This pileup of compressed field produces a significant magnetic pressure which is strongest in the plasma outflow region and extends all the way back to the reconnection inflow region.

The applied toroidal field is constant in time and varies as  $B_{applied} \sim 1/r$ . This vacuum field does not exert a force on the plasma (magnetic pressure and tension exactly cancel), indicating that the applied field does not play a role in global pressure balance. However, the compressed field,  $B_{\phi} - B_{applied}$ , does contribute a net  $J \times B$ force which can be approximated as the gradient of magnetic pressure. In Figure 7, we compare the magnetic

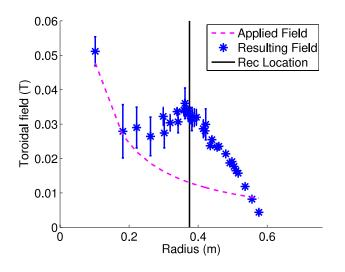


FIG. 6: Typical toroidal field profile measured at z = 0 and spanning over most of the MRX radius.

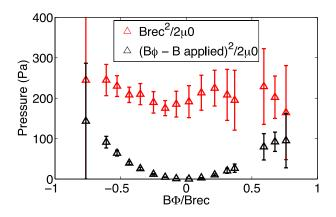


FIG. 7: Magnetic pressure due to the reconnecting field,  $B_{rec}$  (drives outflow) and pressure due to the "pileup" component of toroidal field at the x-point (reduces outflow).

field pressure due to the reconnecting field,  $B_{rec}^2/2\mu_0$ , as determined by the Harris fit, to the pressure due to guide field compression,  $(B_{\phi} - B_{applied})^2/2\mu_0$ , measured at the reconnection x-point. The relative magnitudes of the reconnection field pressure (which drives outflow) and the compressed toroidal field (which impedes outflow) show that this unexpected effect of guide field pileup is capable of strongly reducing the reconnection rate in high guide field plasmas.

The physics of this guide field compression can also be described in terms of the plasma force balance. The simultaneous presence of a guide field and a reconnection inflow velocity always produces an in-plane electromotive force,  $\varepsilon = V_{in} \times B_g$ . For the case of resistive-MHD where  $E = \eta J + v \times B$ , the plasma may choose to balance  $\varepsilon$ with either an in-plane electric field,  $E_z$ , or an in-plane current density,  $J_z$ . If a current density is produced, the inflow region will experience a force,  $J_z \times B_g$  which acts against the reconnection inflow. An analogous story can be applied to the reconnection outflow, also resulting in a force which opposes the flow.

This physical description is similar to the mechanism by which guide field reduces the reconnection rate in Hall reconnection simulations [18]; however, in simulations the in-plane currents come directly from the modified two-fluid flow patterns, while in-plane currents in the experiment can also be imposed on a large scale by global physics and boundary conditions. The present data does not separate the reconnection rate reduction into the contribution due to global physics and that directly attributed to the physics of two-fluid reconnection. In the future, we plan to utilize additional diagnostics to further investigate the specific role of two-fluid reconnection. This can be accomplished by a survey characterizing the full global pressure balance, or by a direct measurement of the ion outflow.

In summary, we have systematically applied an external guide field to anti-parallel reconnection in MRX, and we observe that the addition of guide field strongly reduces the reconnection rate of these plasmas. We conclude that pressure due to guide field compression plays a critical role in setting global constraints on reconnection in MRX, but the scaling that  $E_{rec} \approx \frac{J \times B}{ne}$  and the qualitative similarity between quadrupole field structures in experiment and simulation suggest that two-fluid physics still controls the reconnection locally. These observations indicate that a dynamic guide field is capable of influencing reconnection through both the local physics of two-fluid reconnection and the global physics of pressure balance.

- E. G. Zweibel & M. Yamada Annu. Rev. Astron. Astrophys. 47:291–332, 2009.
- [2] M. Yamada, R. Kulsrud, & H. Ji Rev. Mod. Phys. 82, 1:603–664, 2010.
- [3] J. Berchem, & C. Russell, J. Geophys. Res. (1982).
- [4] M. Øieroset, et. al., Nature 412, 414-417 (2001)
- [5] J. P. Eastwood, M. A. Shay, T. D. Phan, M. Øieroset, *Phys. Rev. Lett.* 104, 205001 (2010).
- [6] Egedal et al. Phys. Rev. Lett. vol. 98 (1) pp. 15003 (2007).
- [7] M. Yamada, et. al., Phys. Rev. Lett. (1997).
- [8] Y. Ono, et. al., *Phys. Fluids B* (1993).
- [9] M. Yamada, et. al., *Phys. Rev. Lett.* (1990).
- [10] T. P. Intrator, et. al., Nature Physics 5, 521 526 (2009)
- [11] Kleva et al. *Phys. Plasmas* vol. 2 pp. 23 (1995)
- [12] Karimabadi et al. J. Geophys. Res. vol. 104 (A6) pp. 12313-12326 (1999)
- [13] Rogers et al. Phys. Rev. Lett. vol. 87 (19) pp. 195004 (2001)
- [14] Cassak and J.F. Drake. Phys. Plasmas (2007) vol. 14 pp. 054502
- [15] X. Wang and A. Bhattacharjee, J. Geophys. Res. (2000).

- [16] P. Pritchett and F. Coroniti, J. Geophys. Res. (2004).
- [17] P. Ricci, et. al., Phys. Plasmas (2004).
- [18] J. Huba, Phys. Plasmas (2005).
- [19] A. Edwards, et. al., Phys. Rev. Lett. 57, 2, pp. 210-213 (1986).
- [20] T. D. Tharp, et. al. Phys. Plasmas 17, 120701(2010).
- [21] J. Birn et al. J. Geophys. Res. 106, A3:3737–3750, 2001.
- [22] Yagi and Kawashima. Jpn. J. Appl. Phys. vol. 24 (4) pp. L259-L262 (1985).
- [23] A. Frank, et. al., *Phys. Lett. A* (2006).
- [24] E. Harris, Il Nuovu Cimento 23, 115 (1962).
- [25] M. Yamada, et. al., Phys. Plasmas 13, 052119 (2006)
- [26] Y. Ren et al., *Phys. Plasmas* 15, 082113 (2008)
- [27] M. Goldman, et. al., Phys. Rev. Lett., 107, 13, (2011).
- [28] C. Huang, Q. Lu, and S. Wang, Phys. Plasmas 17, 072306 (2010).

- [29] A. Bhattacharjee and Y. Huang, Private communication.
- [30] P. Sweet. International Astronomical Union Symposium 6:149–176 (1958).
- [31] E. N. Parker. J. Geophys. Res. 62, 4:509–520 (1957).
- [32] H. Ji et al. Phys. Rev. Lett. 80, 15:3256–3259 (1998).
- [33] H. Ji et al. *Phys. Plasmas* vol. 6, no. 5, 1743 (1999).

The Princeton Plasma Physics Laboratory is operated by Princeton University under contract with the U.S. Department of Energy.

> Information Services Princeton Plasma Physics Laboratory P.O. Box 451 Princeton, NJ 08543

Phone: 609-243-2245 Fax: 609-243-2751 e-mail: pppl\_info@pppl.gov Internet Address: http://www.pppl.gov